





MODERATOR



Alexander Ludwig

Product Owner Performer Suite

alexander.ludwig@bluetelligence.de Marktstr. 10 | D-65183 Wiesbaden Tel +49 611 167 790 46



GENERAL INFORMATION

Update to 23.1

- Shipment of release 23.1 per e-mail
- Take note of important advice regarding the update
- Update Guide → <u>Step-by-step instruction</u>
- Minimum version for update: 22.1
- New bluetelligence portal!

documentation and analysis functions. In our new User Manual you can get an idea of the new features but here is a little sneak preview: From SAC to ERP - Complete Data Flows You would like to trace an entire data model, from an SAC story to the ERP extractor? From now on, you can display the entire data flow below an analyzed object. This function is supported for the objects of all licensed connectors Further SAC Improvements The new version now supports Insights, Also, Stories & Analytic Appliations will be documented with the pages and more information about the source objects. hat's New Page Optimized Analyses Functions We have again taken the wishes of our customers to heart and enhanced several analyses functions: With Matrix of Usage, you can now analyze several InfoProviders at the same time. Compare two systems with regard to the existing Transports. . Check how often BW Queries have been executed in a specified period of time. . Use the Constant Value Scan for values within filter ranges as Roadmap 2023 Obviously, we are aware of the developments around SAP Datasphere and we are already working intensively on the connection of this For more information about the Roadmap 2023 and insights into the new features of version 23.1, watch the What's New webinar - register here. Important Information on the Update As before every update, please make a backup of your database to avoid a possible loss of . Due to changes to the Function Modules, it is necessary to update them after updating the software (see Update Function Modules). . Should you migrate an existing BW system to a BW/4HANA System, we will have to adjust your licence file. Please contact info@bluetelligence.de

- Updates are only possible in an annual cycle to update to 23.1, you need at least version 22.1. • From version 22.2 on, .NET-Framework 4.8 is a requirement for Performer Suite. This is shipped with Windows 10 version 1903 by default.

Update Guide

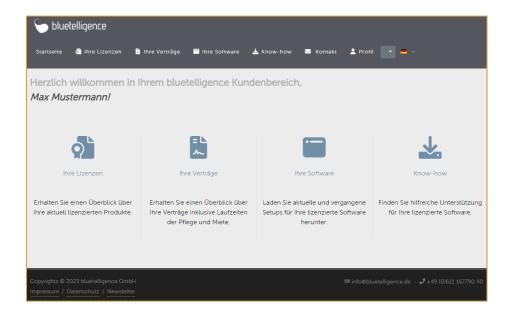
Download Software Version 23.1



BLUETELLIGENCE PORTAL

The place to be!

- Get an overview of your currently licensed products
- Get an overview of your contracts including terms of maintenance and rent
- Download current and past setups for your licensed software
- Find helpful support for your licensed software





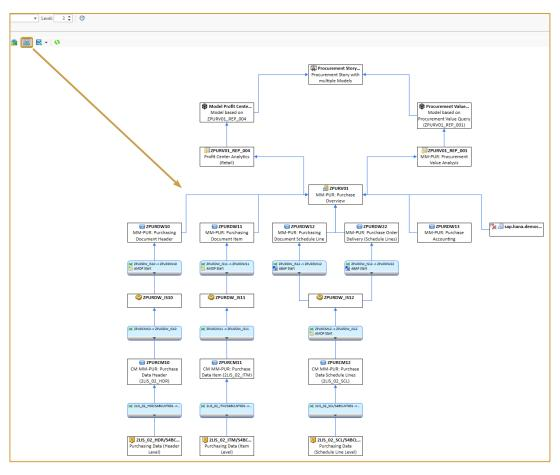






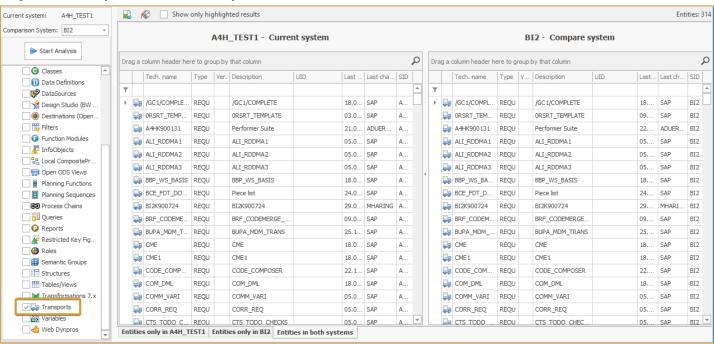
Show complete Data Flow

- If objects of another connector appeared in a data flow, their data flow was not displayed
- With the new function, the entire data flow can be displayed





System Comparison for Transports

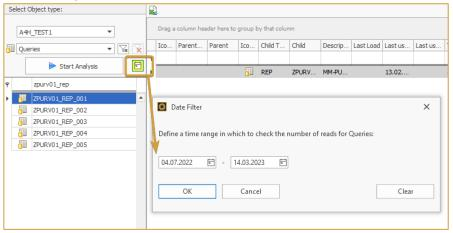




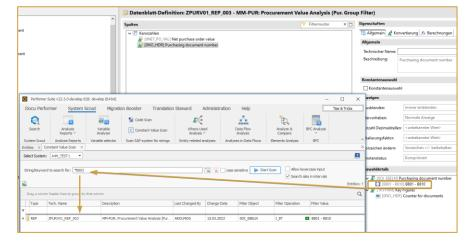


Data Loads & Usages and Constant Value Scan

Possibility to select a time range for Queries in Data Loads and Usages:



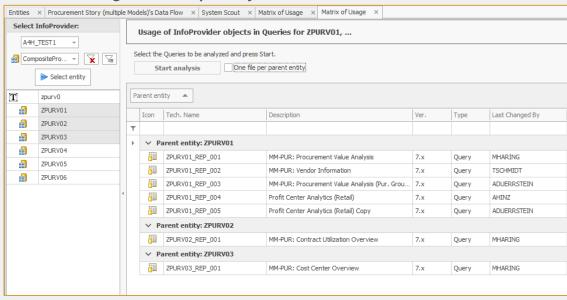
Constant Value Scan supports values between restriction intervals:







Matrix of Usage for multiple Objects





Matrix of Usage for multiple Objects

| · | <u> </u> | C | D | E |
|---|----------------------------|-------|---------------------|-----------------|
| | CompositeProvider: ZPURV01 | | MM-PUR: Procurement | MM-PUR: Vendor |
| "MM-PUR: Purchase Overview" (System A4H_TEST1) | | | Value Analysis | Information |
| 2 "MM-PUR: Purchase Overvie 3 Elements of the InfoProvider | Tech. Name | Count | ZPURV01_REP_001 | ZPURV01_REP_002 |
| 4 Characteristics | | | 7.x | 7.x |
| 5 Base Unit of Measure | 0BASE_UOM | 1 | - | Rows |
| 6 Batch Number | 0BATCH | 1 | Rows | = |
| 7 Calendar Day | 0CALDAY | 3 | Rows | Free Char. |
| 8 Chart of Accounts | 0CHRT_ACCTS | 1 | - | - |
| 9 Controlling Area | 0CO_AREA | 2 | Rows, Filter | - |
| 10 "Delivery Completed" Indicator | 0COMPL_DEL | 4 | Free Char. | Free Char. |
| 11 Item of Principal Agreement | 0CONT_ITEM | - | - | - |
| 12 Number of Principal Purchase Agreement | OCONTRACT | - | - | - |
| 13 Cost Center | OCOSTCENTER | 2 | Rows, Filter | = |
| 14 Flag for Contracts | 0CT_FLAG | 4 | Free Char. | Free Char. |
| 15 Puchasing document category | 0DOC_CAT | 4 | Free Char. | Free Char. |
| 16 Purchasing Document Type | 0DOCTYPE | 4 | Free Char. | Free Char. |
| 17 Date on which the purchasing document was created | 0ENTRY_DATE | - | - | - |
| 18 Evaluated Receipt Settlement (ERS) | 0EVAL_R_S | - | - | - |
| ZPURV01 ZPURV02 ZPURV03 ⊕ | | : 40 | | |



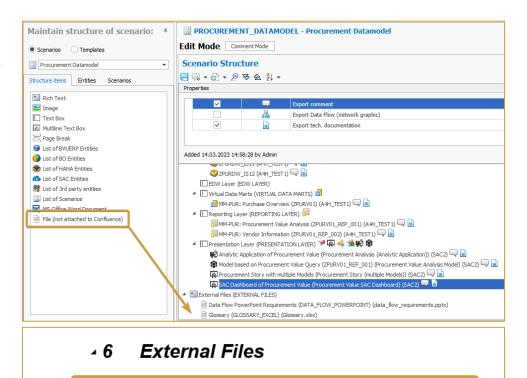
10





External Files in Scenarios

- Add external files to the Scenario
- Files will be linked in the document
- The external files are loaded into the database and placed in the same folder as the scenario document during scenario export.



6.1 Data Flow PowerPoint Requirements

data flow requirements.pptx

6.2 Glossary

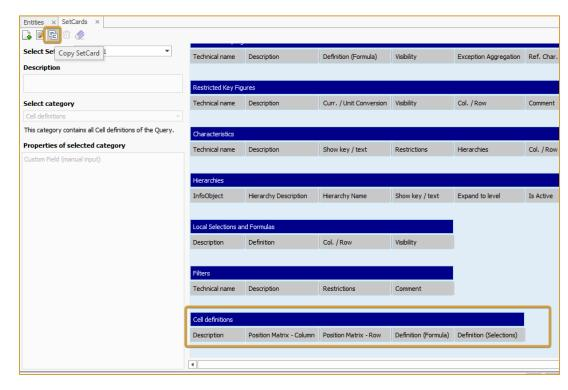
Glossary.xlsx





SetCards Designer Improvements

- Clone existing SetCards
- Integrate Cell Definitions







SetCards Designer Improvements

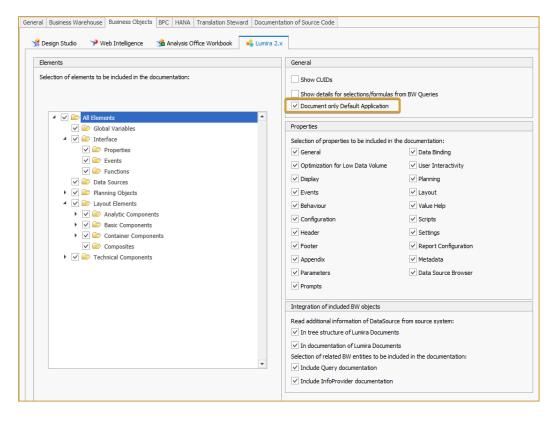
| Cell definitions Cell definitions | | | | | | |
|-----------------------------------|--------------------------|-----------------------|----------------------|------------------------------|---|--|
| Description | Position Matrix - Column | Position Matrix - Row | Definition (Formula) | Definition (Char) | Definition (Value) | |
| Average Order Price | 1 | 1 | | [1KYFNM] Key Figure | [ZPURV01_CKF_01] Average Order Price | |
| Gross Revenue | 1 | 2 | | [1KYFNM] Key Figure | ■ [ZPURV01_CKF_002] Gross Revenue | |
| [003] 003/[27.06.2020] 27.06.2020 | 1 | 3 | 1 + 1 | | 3 1 + 1 | |
| [004] 004/[27.06.2020] 27.06.2020 | 1 | 4 | 1 + 1 | | 1 1 + 1 | |
| 20200627/005 | 1 | 5 | 1 + 1 | | 1 + 1 | |
| 20200627/006 | 1 | 6 | 1 + 1 | | 3 1 + 1 | |
| 20200627/007 | 1 | 7 | 1 + 1 | | 3 1 + 1 | |
| 20200627/008 | 1 | 8 | 1 + 1 | | 3 1 + 1 | |
| 20200627/009 | 1 | 9 | 1 + 1 | | 3 1 + 1 | |
| 20200627/0010 | 1 | 10 | 1 + 1 | | 3 1 + 1 | |
| 20200627/011 | 1 | 11 | 1 + 1 | | 3 1 + 1 | |
| 20200627/012 | 1 | 12 | 1 + 1 | | 3 1 + 1 | |
| Sales Deductions | 2 | 1 | | [1KYFNM] Key Figure | [ZPURV01_RKF_003] Sales Deductions | |
| Sales Revenues | 2 | 2 | | [1KYFNM] Key Figure | [ZPURV01_RKF_002] Sales Revenues | |
| Travel Expenses | 3 | 1 | | [1KYFNM] Key Figure | ZPURV01_RKF_006] Travel Expenses | |
| | | | | [0MATL_GROUP] Material Group | = [4711] 4711 | |
| Interim Result (CM2) | 3 | 2 | | [1KYFNM] Key Figure | ■ [ZPURV01_CKF_004] Interim Result (CM2) | |





Document only default Lumira Application

- In the past, we have documented all applications of Lumira reports
- Now it is possible to document only the default application







More Details in SAC Documentations

- Pages
- More details about the source objects

2 Pages

| Title | Layout Type |
|-------------------------|-------------|
| Overview | RESPONSIVE |
| Мар | RESPONSIVE |
| Comparison | RESPONSIVE |
| Content and key figures | RESPONSIVE |
| Blank | RESPONSIVE |

3 Basis of Data

3.1 Model Profit Center Analytics Query - Model based on ZPURV01_REP_004

| General Information of the Model | | |
|----------------------------------|-------------------------------------|--|
| Technical Name | Model Profit Center Analytics Query | |
| Description | Model based on ZPURV01_REP_004 | |
| ID | t.8:C2aetfohjifir5xw6aafszq58g | |
| Planning | disabled | |

| Connection Information of | the Model | |
|---------------------------|---|--|
| Connection Type | DIRECT | |
| System Type | BW | |
| Protocol | HTTPS | |
| Client | 001 | |
| Language | | |
| Host | btsapserv.bluetelligence.de | |
| Port | 5200 | |
| Connection ID | A4HHetzner | |
| Connection Name | A4HHetzner | |
| External ID | auerv:∏∏ZPURV01 REP 0041 | |
| Used Object | ZPURV01_REP_004, Profit Center Analytics (Retail) | |
| Object Type | Query | |
| System | A4H_TEST1 | |





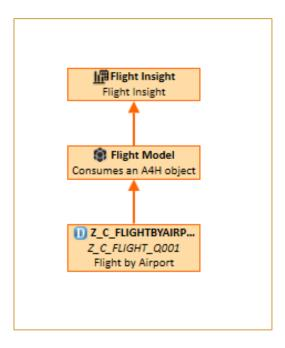


GENERAL IMPROVEMENTS



Support of SAC Insights

- Synchronization of Insights is now possible!
- The insights can be commented, documented and added to scenarios
- In addition, Insights can be analyzed with the common System Scout functions.

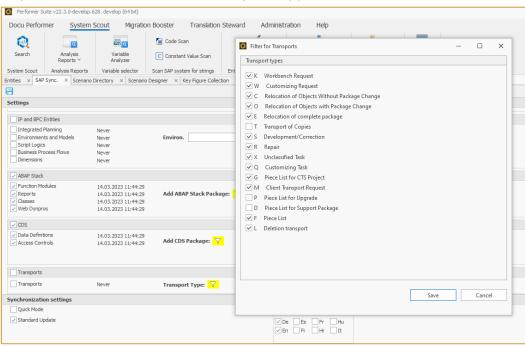




GENERAL IMPROVEMENTS



Synchronization of more Transport Types





GENERAL INFORMATION

Check our new User Manual 23.1

- Explanation of all new functions
- Supports you with info graphics & tutorials
- Will be updated every release!
- User Manual → Link to the respective article of the function





bluetelligence

ROADMAP PERFORMER SUITE 2023

What can you expect this year?

- Support of SAP Datasphere (analysis & documentation)
- Support of SAC planning models
- Improvement of existing functions (Where-Used Analysis, Code Scan, Constant Value Scan etc.)





WE TURN SAP METADATA INTO ACTIONABLE INSIGHTS!



Automate daily SAP Business Analytics



Data Catalog with focus on SAP metadata



SAP metadata integration into data catalogs

Contact us for a websession or a POC!



INFORMATION SOURCES AFTER THIS WEBINAR

Important Notes

- Recording of today's webinar → YouTube Channel
- Further information & overview of future webinars → Website
- Complete list of all improvements & changes → Version History
- Technical support & feature requests → <u>Helpdesk</u>



bluetelligence



Would you like to try out the features yourself?

- Full functionality for up to 30 days
- No costs or obligation
- Testing guide, individual websessions or on site assistance for efficient trial



Thanks for your attention!



Marktstraße 10 | 65183 Wiesbaden Telefon: +49 611 167 790 40

info@bluetelligence.de